

# Resilient®ALGAT COMMERCIAL PACKET





# Resilient<sup>®</sup> ALGN<sup>™</sup>

## **Permanent Non-Tack PSA Mounting Board**



#### **FEATURES & BENEFITS:**

- Slidable non-tack, pressure-activated adhesive surface
- Air-Release Technology eliminates air entrapment
- Closed cell construction provides smoothest surface for mounting
- Velvet true black core visually pleasing edge is ready to display with no further treatment.
- Spring-Back technology Dent resistant eliminating damage in shipping and handling.
- Mount with a squeegee or rubber roller
- 27% Lighter weight ease of installation, reduced shipping costs.
- Superior cutability cuts with most commercial cutting equipment.
- Moisture Resistant
- Long-term lay flatness and stability



#### **MADE IN USA**

CORE COLOR:

Black

**GAUGES:** 

1/2", 3/4", 1"

SHEET SIZE:

50" x 87"

Additional sizes available

















## **Permanent Non-Tack PSA Mounting Board**

RESILIENT® ALIGN™	Competitor Board
Slidable non-tack, pressure activated adhesive surface	Non-repositionable
Air-Release Technology – eliminates air entrapment	Bubbles caused by air entrapment
Closed cell construction – provides a smooth surface for mounting and printing.	Inferior printing surface
<b>Velvet black core</b> – visually pleasing edge is ready to display without edge banding.	Edges require band treatment; added time and expense
True black color – elegant, classy appearance	Not true black
Spring-Back technology - returns to its original form after impact.	Subject to dents and creases
Dent resistant corners – eliminates damage in shipping and handling.	Crushed corners
27% Lighter Weight – reduces shipping costs; can be installed easily with adhesive strips	Higher shipping cost; requires heavy-duty hardware for installation
Superior cutability – cuts with most commercial cutting equipment.	Pulling and tearing
Moisture Resistant – not affected by humidity or condensation	Subject to delaminating in humidity
Long-term lay flatness and stability	Subject to bowing

CORE COLOR: Black

SHEET SIZE: 5"X5", 5"X7", 8"X8", 8"X10", 8.5"X11", 11"X14", 13"X19", 12"X12", 16"X20", 50" x 87"

GAUGES: 1/2", 3/4"

Additional sizes available



# **RESILIENT® ALIGN™ APPLICATION POSSIBILTIES**






























# RESILIENT® ALIGN™ COMPETITOR COMPARISON






















## **WEBSITE SCREENSHOT**

### Resilient® ALIGN™ Perm. Non-Tack PSA Mounting Board (Patent Pending)

#### BENEFITS:

- Slidable non-tack, pressure-activated adhesive surface
- Air-Release Technology eliminates air entrapment
- Closed cell construction provides smoothest surface for mounting
- Velvet true black core visually pleasing edge is ready to display with no further treatment.
- Spring-Back technology Dent resistant eliminating damage in shipping and handling.
- · Mount with a squeegee or rubber roller
- 27% Lighter weight ease of installation, reduced shipping costs.
- Superior cutability cuts with most commercial cutting equipment.
- · Moisture Resistant
- · Long-term lay flatness and stability

#### **IDEAL FOR:**

- · Wall Decor
- Photo Mounting

#### DOWNLOAD RESOURCES:

Resilient Align Sell Sheet


Resilient Align Commercial Packet

Resilient FAQ

Resilient Align Cutting Guidelines - ZUND

Resilient Align Cutting Guidelines - KONGSBURG

Resilient Align Cutting Guidelines - COLEX










Resilient® ALIGN™ Is a velvety soft, closed cell foam mounting board with a unique slidable non-tack, pressureactivated adhesive surface



CORE COLOR:

Black

GAUGES:

1/2", 3/4", 1"

SHEET SIZE:

50" x 87"

Custom Sizes Available







# RESILIENT® ALIGN® CUTTING GUIDELINES ZUND

THICKNESS	TYPE OF CUT	TOOL	BLADE	SPEED, TOOL LOWERED	ACCELERATION, TOOL LOWERED	SPEED, LOWERING TOOL	ACCELERATION
.5"	Straight/Contour	EOT-250	Z-22	4 to 8 in./sec.		.9 in./s.	
.5"	Angle Cut	VCT-1 V-Cut	Z-73	20 to 40 in./sec.			
.75"	Straight/Contour	EOT-250	Z-23	4 to 8 in./sec.		.9 in./s.	
1"	Straight/Contour	EOT-250	Z-29	4 to 8 in./sec.	1	.9 in./s.	1
1.5"	Straight/Contour	EOT-250	Z-64	4 to 8 in./sec.	1	.9 in./s.	1

EOT (Electric Oscillating Tool) VCT (V-Cutting Tool)







# RESILIENT® ALIGN™ CUTTING GUIDELINES Kongsberg PCS

THICKNESS	TYPE OF CUT	TOOL	BLADE	X, Y SPEED	Z SPEED	ACCELERATION
1/2"	Straight	HD Knife 30	BLD-TZ230	max 4000 in/min	max	max
1/2"	Straight	VariAngle	BLD-SF640	max 4000 in/min	max	max
1/2"	V-Cut	V-NOTCH KNIFE 45 degrees	BLD-TZ511	500 in/min	120 in/min	max
1/2"	V-Cut	VariAngle	BLD-SF640	1000 in/min	120 in/min	max
1/2"	Contour	MP HF Vibracut	BLD-SR6315	500 in/min	max	max
3/4"	Straight	HD Knife 30	BLD-TZ230	max 4000 in/min	max	max
3/4"	Straight	VariAngle	BLD-SF640	max 4000 in/min	max	max
3/4"	V-Cut	VariAngle	BLD-SF640	1000 in/min	120 in/min	max
3/4"	Contour	MP HF Vibracut	BLD-SR6311	500 in/min	120 in/min	max
1"	Straight	HD Knife 30	BLD-TZ230	max 4000 in/min	max	max
1"	Straight	VariAngle	BLD-SF640	max 4000 in/min	max	max
1"	V-Cut	VariAngle	BLD-SF640	1000 in/min	120 in/min	max
1"	Contour	MP HF Vibracut	BLD-SR6311	500 in/min	12	max







# **RESILIENT® ALIGN™ CUTTING GUIDELINES**

# Colex

THICKNESS	TYPE OF CUT	TOOL	BLADE	BLADE X, Y SPEED		ACCELERATION
1/2"	Contour, Straight	Oscillating Tool- T00126	T00421	40-50 in/min	max	50%
3/4"	Contour, Straight	Oscillating Tool- T00126	T00425	40-50 in/min	max	50%
1"	Contour, Straight	Oscillating Tool- T00126	T00428	30-40 in/min	max	50%

www. Gilman Brothers. com




# Resilient<sup>®</sup>ALGN<sup>™</sup> **Permanent Non-Tack PSA Mounting Board**

## Resilient® ALIGN's closed cell construction provides a super smooth foundation for photo mounting!

#### **Mounting Instructions**

Application is quick and easy with simple peel and stick activation. Resilient® Align may be used manually with a squeegee or soft rubber roller.



1. Peel off release liner.



4.(a) Adhere photo with squeegee...



2. Position board against squaring tool.



4.(b) ...or soft rubber roller.





3. Slide and align photo.



5. Finished photo tile

# Resilient®ALGN®

